

Substation-Rated, Enhanced Security SCADA-Aware Ethernet Layer 2 Managed Switch/Layer 3 Router With Optional 2G/3G & 4G LTE Cellular Radio Link, Enhanced Network Security, Terminal Server, PoE+, and 100FX SFP Ports

RLGE2FE16R























**DIN RAIL** 

**FLEXIBILITY** 

-40° TO +85°C

**FIREWALL** 

UPLINKS



ComNet product series RLGE2FE16R are substation-rated and industrially hardened layer 2 managed switches/layer 3 routers, with a unique and highly robust packet processing SCADA-aware security firewall for the most missioncritical and demanding cyber-security applications. The RLGE2FE16R is intended for deployment in environments where high levels of electromagnetic noise and interference (EMI) and severe voltage transients and surges are routinely encountered, such as electrical utility substations and switchyards, heavy manufacturing facilities, track-side electronic equipment, and other difficult out-of-plant installations. Layer 3 routing functionality allows for the participation and foundation of a core network infrastructure.

The RLGE2FE16R is an ideal platform for deploying a secure communications and networking gateway for remote electrical utility sites, and other critical infrastructure applications.

## **FEATURES**

- > Fully compliant with the requirements of IEC 61850-3 and IEEE 1613 Class 2, for use in electrical utility substations; and NEMA TS-1/TS-2 for Traffic Signal Control Equipment
- > For NERC-CIP-5 and NERC-CIP-014 compliance, or any network application demanding effective cyber-security protection
- > Up to (16) 10/100 Mbps Ethernet RJ-45 communications ports, with (2) 100/1000 Mbps SFP uplink ports. Available with optional (8) 100 Mbps SFP ports for network aggregation applications, or where it is desirable to provide optical connectivity directly to the switch/router or in electrically noisy environments.
- > Optional internal 2G/3G/4G LTE GPRS/UMTS cellular radio modem with 2 SIM card slots, for maximum network reliability and availability
- > Optional serial interface supports 4 ports of RS-232 serial data, with serial gateway and serial tunneling
- > Optional PoE+: 30 watts per port, 8 ports max.
- > Highly advanced and sophisticated security suite: Per Port Deep Packet Inspection (DPI) SCADA-aware firewall supports DNP-3, ModBus, IEC 104/101, and IEC 61850 protocols for NERC-CIP-5 compliance
- > Network Learning allows the user to easily create secure and highly effective SCADA firewall rules
- > Supports IEEE 1588v2 Precision Timing Protocol, Transparent Clock (TC), 10/100 Mbps communications ports only. (Gigabit uplink ports to be supported in future firmware release.)
- > IEEE 802.1X Port-based network access control
- > L-2/3/4 ACL for incoming traffic, and layer 2/layer 3 VPN with IPsec

- > The user APA (Authentication Proxy Access) controls remote access and communications to end-point/edge of network devices by all users, with extreme granularity across the users, time, physical Ethernet or serial data ports, TCP ports, and SCADA protocols. It also provides PCAP for the entire allowed maintenance or access session.
- > IPsec VPN with X.509 certificates, for use over any cellular or fiber-optic network
- > Ethernet layer 2 switching & layer 3 IP routing with integrated VPN and link protection per ITU-T G.8032
- > Fault/event notification provided through Syslog and SNMP
- > Environmentally hardened for deployment in difficult unconditioned out-of-plant installations: Extended ambient operating temperature range of -40° C to +85° C, for use in virtually any environment. Conformal coating is optionally available for humidity with condensation or airborne particulate matter environments.
- > Rugged metal housing. DIN-rail mountable & rated for IP-30 ingress protection
- > Internal/self-contained universal power supply: Available in operating voltage ranges from 9 to 270 VDC, or 90 to 250 VAC.
- > Redundant power supply input capability significantly reduces the possibility of a single-point-of-failure, for the highest possible system and network reliability (DC-powered units only)
- > No fans or forced-air cooling; cooling via natural convection eliminates unreliable and troublesome fans/moving parts, with no periodic maintenance requirements

<sup>\*</sup> Small Form-Factor Pluggable Module. Sold separately.

### PRODUCT DESCRIPTION

## Seamless & Reliable Connection to Any Network

The RLGE2FE16R provides connectivity to any copper, fiber optic, or cellular radio-based Ethernet network. Fiber optic networks are supported by the use of two 100/1000FX SFP uplink ports. The optional highly resilient 2G/3G/4G LTE cellular radio uplink with 2 SIM card slots for network redundancy, is ideal where fiber optic infrastructure is not available, and may be used as a back-up link for those applications where interruption of service is not tolerable. The 8 optional 100 Mbps SFP communications ports provide a simple to implement aggregation capability to the user's network.

### **Extremely Effective Network Security**

The RLGE2FE16R is available with two different levels of network security software: Standard Security; or Enhanced Security, for the most mission-critical applications.

#### **Standard Security Software Package Version:**

#### **Service Gateway**

The RLGE2FE16R service gateway includes a highly robust application layer, and provides legacy support, an enterprise-class firewall, serial tunnelling, protocol gateway, and extremely effective encryption technologies. The service gateway offers a uniquely capable feature set which may serve as the hardware foundation to a secure industrial controls network, and includes Protocol Gateway, VPN, and IPsec features.

#### **Protocol Gateway**

Gateway functionality between a DNP3 TCP client (master) and a DNP3 Serial RTU, IED, PLC, or other compatible device is supported. This same functionality is supported across MODBUS TCP to MODBUS RTU, and IEC 61850 101/104 TCP to IEC 61850 101/104 RTU. This level of protocol conversion allows legacy protocols to be secured by enterprise and industry best practice level encryption across a TCP IP-based network.

### VPN

VPN tunnels are included for secure inter-site connectivity with IPsec, DM-VPN, and VPN GRE tunnels with key management certificates. The supported VPN modes allow both layer-2 and layer-3 services, to best suit the user's application-specific cyber-protection needs.

#### **IPSec**

Internet Protocol Security (IPsec) is a protocol suite for securing Internet Protocol (IP) communications by authenticating and/ or encrypting each IP packet of a communication session. IPsec-VPN as well as IPsec encryption are supported over other VPN technologies. By implementing this level of industry-accepted encryption, data may traverse the network in a guaranteed delivery method, as well as providing a cohesive and secure methodology for network communication across legacy and modern networks.

## **Enhanced Security Software Version:**

Includes all of the security features of the Standard Security version, plus:

## Identity Management and Authentication Proxy Access (APA)

NERC-CIP-5 defines the important requirement for network security protection of remote and unattended facilities. The capability of identifying the user and creating specific network privileges per identified and authenticated user prior to granting the user access to the network therefore becomes critical

The Authentication Proxy Access (APA) is a highly sophisticated security feature, which allows the network operator to manage the substation or any other facility maintenance process. This feature gives full control of the maintenance process to the operator by granting the capability to create dynamic policies to specific tasks within an explicitly defined time window. Following this time window, operators receive reporting on activities performed during the task. This audit trail comes in the form of an overview log, and a full packet capture (PCAP) of the session.

Before a user is allowed access to the network, they must log in to ComNet's internal authentication process with their unique user name and password. Upon validation of the user profile, specific access is granted to predefined devices and functions, and each operation is logged. Multi-factor authentication is available when combined with the Cyber-Physical Integration feature.

# PRODUCT DESCRIPTION (Cont'd)

## **Event logger**

The event logger feature allows the operator to receive events and logs from any number of remote OT devices. It supports multiple formats (Syslog, SNMP, & HTTP), and is also capable of polling event tables from IP, access control, and serial data devices. The events are received and sent outbound in Syslog format, with additional fields appended, completing a unified Event Log Aggregator (e.g. location, source sub-system, and severity). Following this aggregation, the Event Logger stores normalized events locally, and forwards formatted events upstream to a central SIEM tool, providing encrypted, reliable, and guaranteed logging in accordance with NERC-CIP-5 standards.

### X.509 Certificate Exchange for VPN Connections

VPN tunnels for secure inter-site connectivity with IPsec VPN, GRE Tunnels, and DMVPN technologies are fully supported. In addition to IPsec encryption, X.509 key management certificates are provided. This certificate support allows for a secure signed key exchange between a Certificate Authority, and two secure nodes. Having a third-party authority as a signing participant offers end-to-end security that may be managed and reissued from a trusted central source within the user's network.

### **Cyber-Physical Integration**

Integrated within the enhanced-security RLGE2FE16R, is a physical identity server system, allowing the use of external authentication hardware, such as magnetic card readers, biometric identification sensors, facial recognition cameras, etc., to create a two-factor authentication to the APA feature. This provides an additional level of validation of the user and his/her credentials, prior to granting the user network access. Once the authentication is validated and approved, a set of defined policies allow the authenticated technician to perform their task.

The cyber-physical integration also allows the Event Logger feature to poll and deliver events from physical access control assets and devices. These assets include but are not limited to access control panels and access control head-end systems and databases.

#### **Enhanced SCADA-Aware Firewall**

A whitelist-based firewall is provided for every Ethernet and serial data port, so full firewall protection is available at all remote sites within the network. Every SCADA protocol packet (IEC 61850, DNP3 RTU/TCP, ModBus RTU/TCP, and IEC 101/104) is scanned and validated by the firewall engine for its source and destination, as well as its protocol and packet content.

The structure of the distributed firewall allows the creation of a unique firewall at each access point to the network. This is critical for securing against insider cyber-attacks, compromised field devices, man-in-the-middle attacks, and a myriad of alternate attack vectors, by providing a secure baseline.

Two firewall states are included: Monitoring, and enforcing. The monitoring state provides an alarm at the control center for any network violation, without blocking the network traffic. The enforcing state is extremely effective for blocking suspicious traffic, while also triggering a violation alarm at the control center.

#### DPI (Deep Packet Inspection) SCADA Protocols Firewall

ComNet's distributed DPI firewall ensures that the operator will have full control over the network, even when faced with a sophisticated attempt at breaching the network. Monitoring SCADA commands, this highly robust whitelist-based firewall analyses SCADA network traffic, and is provided for every Ethernet and serial data port, so full firewall protection is available at all remote sites within the network, as well as all IEDs, RTUs, PLCs, or any other device connected to the network. Every SCADA protocol packet (IEC 61850, DNP3 RTU/TCP, ModBus RTU/TCP, and IEC 101/104) is scanned and validated by the firewall engine for its source and destination, as well as its protocol and its specific packet

Any detected abnormal traffic behavioral patterns are blocked, any affected subnets are isolated, and alerts are automatically generated.

## Ease of Installation and Network Integration

High levels of cyber-security experience are not required to successfully deploy the RLGE2FE16R. It is fully supported by ComNet's Reliance Product Configuration Utility and CLI, allowing the secure switch/router to be easily configured, and to diagnose network and security functions.

Configuration of the secure firewall is also simple. Once connected to the user's network, the RLGE2FE16R immediately begins to collect and analyse information across the network, including from other connected devices, traffic behavior, etc.

## **DETAILED PRODUCT DESCRIPTION (Cont'd)**

Recommended firewall rules are then suggested to the user; the implementation of these rules is optional, and they can be easily edited using the Configuration Utility.

OAM (IEEE 802.3-2005 & IEEE 802.1ag) and QoS are also supported. Strict priority, Weighted Round Robin (WRR), ingress policing, and egress traffic shaping are included for traffic management.

#### PRODUCT OPTIONS

#### **Enhanced Security Software Option:**

Includes all of the security features of the Standard Security version, plus: Identity management and authentication proxy access (APA), event logger, IPsec authentication with certificates, cyber-physical Integration, enhanced SCADA-aware firewall, and DPI (Deep Packet Inspection) SCADA protocols firewall.

## **Cellular Radio Option**

An internal 2G/3G/4G LTE GPRS/UMTS cellular radio modem, with 2 SIM card slots for maximum network reliability and availability. All world-wide cellular radio frequency bands are supported.

#### Serial Data Interface Option

The 4-port serial interface is available for applications including terminal server with protocol gateway and serial tunnelling functionality, and provides direct connectivity to legacy RS-232 serial data IEDs, RTUs, and other devices.

#### PoE (Power over Ethernet) Option

30 watts per port is available for 8 of the RJ-45 Ethernet communications ports, and is compliant with the IEEE 802.3at specification.

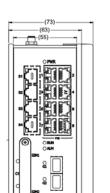
The maximum PoE load per switch is dependant on the voltage type ordered and is shared across ports 1-8 only. Please refer to the PoE Power Management section for further details.

## 100 Mbps SFP Option

Includes (8) 100 Mbps SFP ports for network aggregation applications. Provides (8) 10/100 Mbps copper/RJ-45 communications ports; (8) 100 Mbps SFP ports; and (2) 100/1000 Mbps SFP uplink ports. Note: This option deletes the cellular radio option, as well as the serial interfaces option.

## **OUTLINE DRAWINGS**

Complete Dimensional Drawings for this product series are available at www.comnet.net

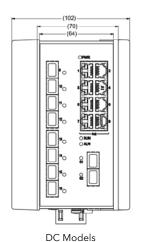


DC Models

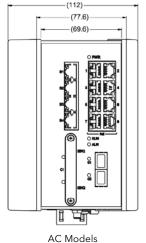
8TX Ports

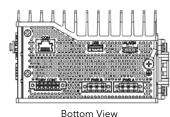
DC Models 16TX Ports

(79.8)

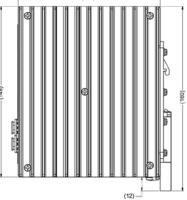


8TX + 8SFP Ports





(DC 8TX Model Shown)



Side View, All Models

## **APPLICATIONS**

- > NERC-CIP-5 compliance for electrical substation automation & SCADA networks; protective relaying systems; power transmission & distribution systems; remote/unattended wind farm, hydroelectric, and solar/photovoltaic power generation facilities; and other electrical utility-specific applications
- NERC-CIP-014 compliance for perimeter security, surveillance monitoring, and controlled access to electrical substations and power generating facilities, and other critical infrastructure/high value, mission-critical sites and assets
- > Distribution Automation: Status indication, monitoring, and control of reclosers and other remotely-located electrical utility-specific equipment, via the internal cellular radio link.
- > Industrial/Factory Automation & Process Control SCADA Networks

- > Chemical and petrochemical refining and processing facilities, oil and gas pipelines/transmission systems, and mining installations
- > Food processing/pharmaceutical manufacturing facilities> Wastewater treatment plants, and suppliers of potable drinking water
- > ITS/transportation closed-loop signalization and VMS/VDS/ surveillance/incident detection systems
- > Railway/trackside control and monitoring systems
- > City center security and surveillance monitoring
- > Military, government, and defense communications networks
- > Integrated IP-Video, VOIP, and Data Transmission Networks
- > Cellular telephony and wireless backhaul networks

# **SPECIFICATIONS**

VPN

Interface

Security	
Distributed DPI Firewall	Profile based firewall

Security rules planning per service group

Firewall monitoring mode Firewall enforcement mode Firewall Learning Mode IEC 101 DPI Firewall IEC 104 DPI Firewall IEC 61850 mms DPI Firewall Modbus RTU DPI Firewall Modbus TCP DPI Firewall **DNP3 RTU Firewall DNP3 TCP Firewall** IPsec Certificates X.509

IPsec CRL server IPsec CA server

> IPsec Dynamic Key Exchange **IPsec encryption AES IPsec encryption 3DES** L3 IPsec VPN policy based L3 IPsec VPN route based L3 mGRE DM-VPN L2 VPN GRE

Access control SNMPv1/v2/v3 Enable/Disable port

> Port access filter per MAC / IP addresses IEEE 802.1x port-based authentication local APA (Authentication Proxy Access) User activity report (under local APA) Access Lists L2/L3/L4 Radius TACACS NAT - traversal RMON

2 × 100/1000 SFP1 ports

8 × 10/100Base-T(X) ports (Optional 30 W PoE) 8 × 10/100Base-T(X) ports (Optional, No PoE)

8 × 100FX SFP ports (Optional) 4 × RS-232 ports (Optional) (600 - 115.2 Kbps Support) 2G/3G/4G cellular modem (Optional)

Console serial port Management

Port management speed, auto-negotiation and Duplex

Backup/Restore running config Conditioned/scheduled system reboot Remote management-(SSHv2,CLI/HTTPS/Telnet)

Software upgrade via TFTP/ SFTP

TFTP/ SFTP Client Syslog Port mirroring

**Local Operation** Local USB port for emergency boot Discrete outputs reporting system-alarms

Failsafe output relay reporting critical alarm

## Networking

Advanced Layer 2 feature-set ITU-T G.8032v2 Ethernet ring

IEEE 802.1s MSTP

IEEE 802.1w RSTP, enhanced RSTP IEEE 802.3ad LAG with LACP IEEE 802.1q VLAN segregation IEEE 802.1p per port queues

IEEE 802.3p

IEEE 802.3x.

**DHCP Client, Server and Relay** QOS Prioritization, shaping, Scheduling QOS functions: 8 queues tag, switch ports

OAM EFM IEEE 802.3ah

OAM CFM ITU-T Y.1731/IEEE 802.1ag

1588v2 PTP Transparent Clock

SNTP

Layer 3 feature-set Static routing; OSPF, RIPv2 Routing;

VRRP redundancy scheme

SCADA protocol handling Transparent tunneling of serial streams

SCADA gateway for IEC101/104, ModBus RTU/TCP

and DNP3

Terminal Server Byte/Frame mode

Terminal Server TCP/UDP

Cellular Modem (Optional) GPRS/UMTS or HSPA/EVDO/LTE cellular modem

(cellular interface requires sold separately antennas)

2 × SIM cards

## SPECIFICATIONS, CONT'D

System Performance Line rate L2/L3 switching throughput

Switching latency <10 µSec

16K MAC addresses

 ${\it 4K\,VLANs\,with\,port\,affiliation\,\&\,tagging}\\$ 

Multicast L2 Multicast

IGMP snooping for traffic optimization

Mechanical

Indicating LEDs PWR Port Activity/Speed RUN ALM

Enclosure Rugged - IP 30 rated, No fans
Weight 1.4 Kg (DC) - 1.8 Kg (AC)

Mounting DIN rail enclosure

**Environmental** 

MTBF >250,000 Hours
Storage Temperature -40° to +85°C
Operating Temperature -40° to +85°C

Operating Humidity 5% to 95% Non-condensing<sup>2</sup>

**Power** 

Power input See Options in Ordering Information

DC models have 2 redundant inputs

AC models have 1 input

Power Consumption 20 W Max (plus PoE Load if PoE version)

**Power Management of 8 PoE Ports** 

Power Output 12 VDC: 60 W Max (30 W for two groups of 4 ports)

24 VDC: 80 W Max (40 W for two groups of 4 ports)
48 VDC: 120 W Max (60 W for two groups of 4 ports)
110 VDC: 100 W Max (50 W for two groups of 4 ports)
220 VDC: 100 W Max (50 W for two groups of 4 ports)
VAC: 120 W Max (60 W for two groups of 4 ports)

PoE Group Division Group 1: P1, P2, P3, P6; Group 2: P4, P5, P7, P8

Compliance

IEC 61850-3 Electric Utility Substations IEEE 1613 Class 2 Electric Utility Substations

EN50121-4 Vibration & Shock resistance IEC 61000 -4 EN 60950 NEMA TS-1/TS-2





[1] SFP Fiber modules require a fiber installation with a minimum 30 dB connector return loss. Multimode fiber needs to meet or exceed fiber standard ITU-T G.651. Single mode fiber needs to meet or exceed fiber standard ITU-T G.652 The use of Super Polish Connectors is recommended.

Complies with FDA Performance Standard for Laser Products, Title 21, Code of Federal Regulations, Subchapter J.

Note: In a continuing effort to improve and advance technology, product specifications are subject to change without notice.

## ORDERING INFORMATION

### **RLGE2FE16R Standard Security Models**

Part Number	Description
RLGE2FE16R/S/XX/283	RLGE2FE16R with 2 × 100/1000 FX SFP, 8 × 10/100 TX
RLGE2FE16R/S/XX/28/S223	RLGE2FE16R with 2 $\times$ 100/1000 FX SFP, 8 $\times$ 10/100 TX, 4 $\times$ RS-232
RLGE2FE16R/S/XX/28/CGU <sup>3</sup>	RLGE2FE16R with 2 $\times$ 100/1000 FX SFP, 8 $\times$ 10/100 TX, 2G/3G GPRS/UMTS Cellular Modem
RLGE2FE16R/S/XX/28/CH+3	RLGE2FE16R with 2 $\times$ 100/1000 FX SFP, 8 $\times$ 10/100 TX, 2G/3G HSPA+ Cellular Modem
RLGE2FE16R/S/XX/28/CNA <sup>3</sup>	RLGE2FE16R with 2 $\times$ 100/1000 FX SFP, 8 $\times$ 10/100 TX, 4G LTE Cellular Modem (NA Bands)
RLGE2FE16R/S/XX/28/CNA <sup>3</sup>	RLGE2FE16R with 2 $\times$ 100/1000 FX SFP, 8 $\times$ 10/100 TX, 4G LTE Cellular Modem (NA Bands)
RLGE2FE16R/S/XX/28/CEU <sup>3</sup>	RLGE2FE16R with 2 $\times$ 100/1000 FX SFP, 8 $\times$ 10/100 TX, 4G LTE Cellular Modem (EU Bands)
RLGE2FE16R/S/XX/28/S22/CGU <sup>3</sup>	RLGE2FE16R with 2 $\times$ 100/1000 FX SFP, 8 $\times$ 10/100 TX, 4 $\times$ RS-232, 2G/3G GPRS/UMTS Cellular Modem
RLGE2FE16R/S/XX/28/S22/CH+3	RLGE2FE16R with 2 $\times$ 100/1000 FX SFP, 8 $\times$ 10/100 TX, 4 $\times$ RS-232, 2G/3G HSPA+ Cellular Modem
RLGE2FE16R/S/XX/28/S22/CNA <sup>3</sup>	RLGE2FE16R with 2 $\times$ 100/1000 FX SFP, 8 $\times$ 10/100 TX, 4 $\times$ RS-232, 4G LTE Cellular Modem (NA Bands)
RLGE2FE16R/S/XX/28/S22/CEU <sup>3</sup>	RLGE2FE16R with 2 $\times$ 100/1000 FX SFP, 8 $\times$ 10/100 TX, 4 $\times$ RS-232, 4G LTE Cellular Modem (EU Bands)
RLGE2FE16R/S/XX/28P <sup>3</sup>	RLGE2FE16R with 2 × 100/1000 FX SFP, 8 × 10/100 TX PoE+
RLGE2FE16R/S/XX/28P/S22 <sup>3</sup>	RLGE2FE16R with 2 × 100/1000 FX SFP, 8 × 10/100 TX PoE+, 4 × RS-232
RLGE2FE16R/S/XX/28P/CGU <sup>3</sup>	RLGE2FE16R with 2 $\times$ 100/1000 FX SFP, 8 $\times$ 10/100 TX PoE+, 2G/3G GPRS/UMTS Cellular Modem
RLGE2FE16R/S/XX/28P/CH+3	RLGE2FE16R with 2 $\times$ 100/1000 FX SFP, 8 $\times$ 10/100 TX PoE+, 2G/3G HSPA+ Cellular Modem
RLGE2FE16R/S/XX/28P/CNA <sup>3</sup>	RLGE2FE16R with 2 $\times$ 100/1000 FX SFP, 8 $\times$ 10/100 TX PoE+, 4G LTE Cellular Modem (NA Bands)
RLGE2FE16R/S/XX/28P/CEU <sup>3</sup>	RLGE2FE16R with 2 $\times$ 100/1000 FX SFP, 8 $\times$ 10/100 TX PoE+, 4G LTE Cellular Modem (EU Bands)
RLGE2FE16R/S/XX/28P/S22/CGU <sup>3</sup>	RLGE2FE16R with 2 $\times$ 100/1000 FX SFP, 8 $\times$ 10/100 TX PoE+, 4 $\times$ RS-232, 2G/3G GPRS/UMTS Cellular Modem
RLGE2FE16R/S/XX/28P/S22/CH+3	RLGE2FE16R with 2 × 100/1000 FX SFP, 8 × 10/100 TX PoE+, 4 × RS-232, 2G/3G HSPA+ Cellular Modem
RLGE2FE16R/S/XX/28P/S22/CNA <sup>3</sup>	RLGE2FE16R with 2 $\times$ 100/1000 FX SFP, 8 $\times$ 10/100 TX PoE+, 4 $\times$ RS-232, 4G LTE Cellular Modem (NA Bands)

# ORDERING INFORMATION, CONT'D

Part Number	Description
RLGE2FE16R/S/XX/28P/S22/CEU <sup>3</sup>	RLGE2FE16R with 2 $\times$ 100/1000 FX SFP, 8 $\times$ 10/100 TX PoE+, 4 $\times$ RS-232, 4G LTE Cellular Modem (EU Bands)
RLGE2FE16R/S/XX/2163	RLGE2FE16R with 2 $\times$ 100/1000 FX SFP, 16 $\times$ 10/100 TX
RLGE2FE16R/S/XX/216P <sup>3</sup>	RLGE2FE16R with 2 $\times$ 100/1000 FX SFP, 8 $\times$ 10/100 TX PoE+, 8 $\times$ 10/100 TX
RLGE2FE16R/S/XX/2883	RLGE2FE16R with 2 $\times$ 100/1000 FX SFP, 8 $\times$ 10/100 TX, 8 $\times$ 100 FX SFP
RLGE2FE16R/S/XX/288P <sup>3</sup>	RLGE2FE16R with 2 $\times$ 100/1000 FX SFP, 8 $\times$ 10/100 TX PoE+, 8 $\times$ 100 FX SFP

[3] Replace XX in above part codes with one of the options from the following power input table

<b>Power Input Option Code</b>	Description
12	Dual Redundant 9 to 18 VDC Inputs
24	Dual Redundant 18 to 32 VDC Inputs
48	Dual Redundant 36 to 60 VDC Inputs
11	Dual Redundant 85 to 165 VDC Inputs
AC	Single 90 to 250 VAC Input

## RLGE2FE16R Standard Security Models 220 VDC

Part Number	Description
RLGE2FE16R/S/22/28	RLGE2FE16R with 2 × 100/1000 FX SFP, 8 × 10/100 TX, 220 VDC
RLGE2FE16R/S/22/28P	RLGE2FE16R with 2 × 100/1000 FX SFP, 8 × 10/100 TX PoE+, 220 VDC
RLGE2FE16R/S/22/216	RLGE2FE16R with 2 × 100/1000 FX SFP, 16 × 10/100 TX, 220 VDC
RLGE2FE16R/S/22/216P	RLGE2FE16R with 2 $\times$ 100/1000 FX SFP, 8 $\times$ 10/100 TX PoE+, 8 $\times$ 10/100 TX, 220 VDC
RLGE2FE16R/S/22/288	RLGE2FE16R with 2 × 100/1000 FX SFP, 8 × 10/100 TX, 8 × 100 FX SFP, 220 VDC
RLGE2FE16R/S/22/288P	RLGE2FE16R with 2 × 100/1000 FX SFP, 8 × 10/100 TX PoE+, 8 × 100 FX SFP, 220 VDC

# **RLGE2FE16R Enhanced Security Models**

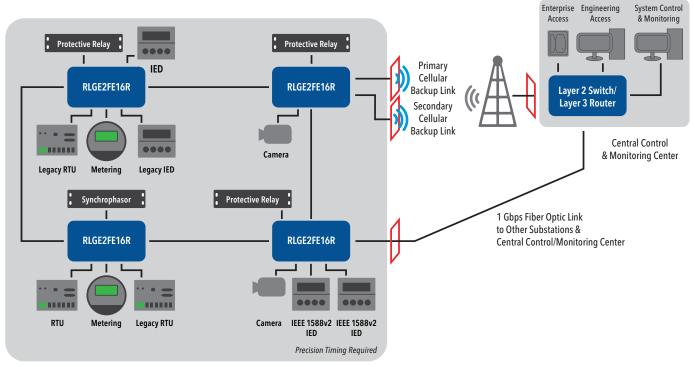
Part Number	Description
RLGE2FE16R/E	Replace /S with /E in part code for Enhanced Security software package (extra charge)

## **Options**

<b>Optional Part No</b>	Description	Included
ANT3G-2M	2G/3G External Grade Cellular Antenna with 2M cable (1 required per switch)	Extra Charge, Consult Factory
ANT3G-5M	2G/3G External Grade Cellular Antenna with 5M cable (1 required per switch)	Extra Charge, Consult Factory
ANT4G-2M	4G LTE External Grade Cellular Antenna with 2M cable (1 required per switch)	Extra Charge, Consult Factory
ANT4G-5M	4G LTE External Grade Cellular Antenna with 5M cable (1 required per switch)	Extra Charge, Consult Factory
Power Supply	12 V, 24 V or 48 VDC DIN Rail power supply	Extra Charge, Consult Factory
Conformal Coat	Add suffix '/C' for Conformally Coated Circuit Boards to extend to condensation conditions	Extra Charge, Consult Factory
SFP Modules <sup>1</sup>	User selection of ComNet SFP (See SFP Modules data sheet for product numbers and compatibility)	Extra Charge, Consult Factory
DINBKT3	19-inch rack mount panel adapter	Extra Charge, Consult Factory

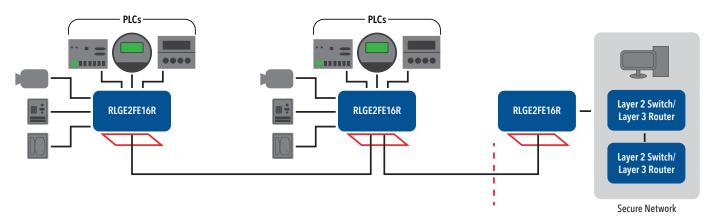
## TYPICAL APPLICATIONS

Automated/Smart Grid Substation with Redundant Cellular Radio Links



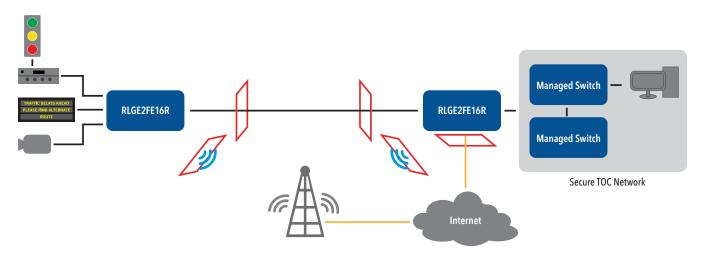
Substation (NERC-CIP-5 & NERC-CIP-014 Compliant)

#### Securing Distributed Networks: Process Control

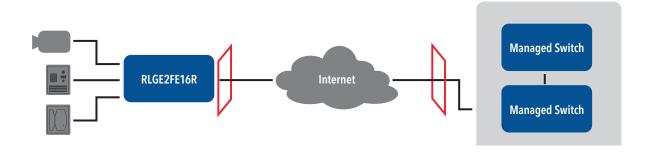


# TYPICAL APPLICATIONS (CONT'D)

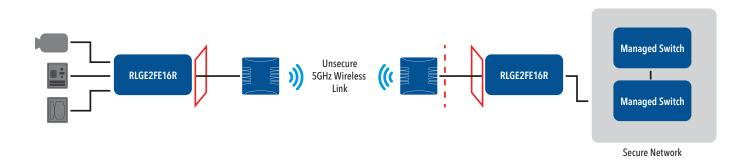
ITS/Traffic Signalization System Over Cellular Radio



## **Securing Remote Access**

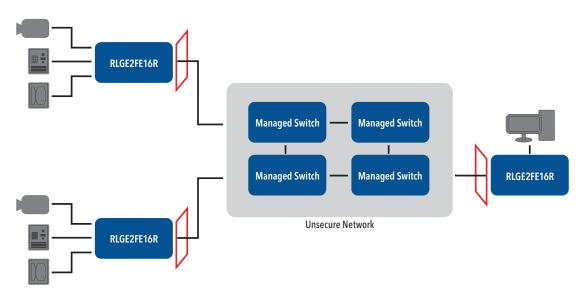


#### Securing A Wireless Radio Link



# TYPICAL APPLICATIONS (CONT'D)

Securing Devices on an Unsecure Network



### **Securing Exterior Sites**

