

4K VIDEO WALL SOLUTIONS

ORION Images R4K (FHD) Video Wall series has Immediate Benefits for Security Room, Retail, Shopping Mall, Corporation, Broadcast, Transportation, Government, Health Care, Casino and more

R4K46UNF



















Video Walls for Security, Control Rooms, Commercial AV, Professional AV & has immediate benefits for:

In addition, this solution can also be used for corporate AV and Digital Signage applications such as shopping malls, airports, stadiums, lobby signage, boardrooms, and more. Whether small lobby display or extra large video walls, the tiled R4K series makes statement. Public Display Signage receives 10 times the eye contact of static signage and is creating cost-effective opportunities to improve customer service, safety, way finding, branding, training, and communications.

Unlike plasma technology, LCD video walls require less power consumption and with auto pixel shift built in they are not subject to permanent, irreversible burn-in. Unlike individual mount LCD's that leave gaps between each monitor, tiled video walls offer more flexibility, scalability and the possibility for a higher resolution.



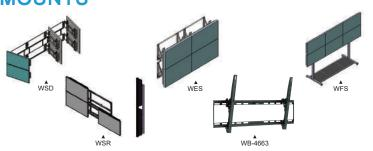




SPECIFICATIONS

	R4K46UNF
Bezel Width	
Bezel Width	2.3mm/1.2mm
Display	2.31111/1.211111
Screen Size	46 Inch
Max. Resolution	
	1920 x 1080 @ 60Hz
Pixel Pitch	0.530 x 0.530mm
Brightness	500cd/m²
Contrast Ratio	3500 : 1
Aspect Ratio	16:9
Viewing Angle	178° / 178°
Display Color	16.7 Million (8bit)
Response Time	< 8ms (Gray to Gray)
Video System	NTSC / PAL
Interface	
Display Port In / Out	1/1
HDMI In / Out	1/1
VGA In (15Pin D-Sub)	1
DVI-D In / Out	1/1
RS232 In / Out	1/1
Audio Out (RCA Type)	1
Audio	
Built In Speaker	10W x 2
Transmitter	
IR Remote Control	Yes
Features	
Multi Display Function	PBP / PIP / QUAD
Temperature Sensor	Yes (Option)
De-Interlace	Yes
Noise Reduction	Yes
One Image Up to 15 x 15	Yes
Auto Fan Control System	Yes (Option)
Auto Pixel Shift	Yes
	Yes
Auto Source Switching	
Edge Setting (Horizontal / Vertical)	Yes
Advance Auto Power Recovery	Yes
Multi Language RS-232C Control	English, Spanish, French, German
Outline Dimension	Monitor OSD control using PC
	40.23" x 22.69" x 3.73"
Dimension (W x H x D)	
Net. Weight	21.8Kg (46.29 lbs)
Warranty	0
Part / Labor	3year / 3year
Circumastance	0% 40% 0 / 00% 404% 5
Operating Temperature	0° ~ 40° C / 32° ~ 104° F
Power Potions	10 100 0101/(50/0011)
Electrical Ratings	AC 100 ~ 240V (50/60Hz)
Power Consumption	< 121W
Mount	000 100
VESA™ Mount Size	600 x 400mm
Video Wall	WFS, WES, WSD, WSR
Stand Alone	WB-4663

MOUNTS



SOFTWARE

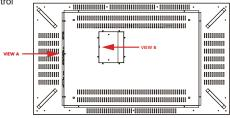
Video Wall Control S/W R4K Commander features:

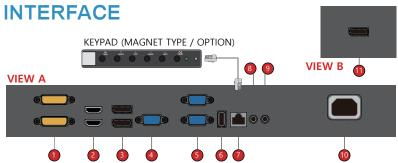
- Extremely easy to use
- Control each display Separately or All at once
- Select 1 or multiple monitor viewing configurations
- Multi Vision options: example 5x5 (boarder) from DVI and 3x3 (in the center)
- Schedule a sequence of multiple display content configurations
- File Management Save and store edited contents for easy replay access
- Select input source
- Menu lock out (IR or panel)
- Department Power Control On / Off
- O Color setting (RGB) & Brightness
- Edge setting (horizontal & vertical gap)

HARDWARE

Hardware features:

- Spread 1 image across multiple monitors using 1 video source
- Video Wall Processor built in
- Remote Display Management
- Landscape and Portrait
- DHDMI In / Out
- DVI-D In / Out
- Display Port In / Out
- VGA In
- RS-232C In / Out for pc / server control
- Ochtrol panel Lock (panel or IR)
- All metal chassis
- Auto power recovery
- Auto pixel shift
- DIP / PBP / QUAD Displays
- VESA standard hole patterns





- **DVI**: DVI signal Input(Bottom)/Loop Output(Top)
- **HDMI**: HDMI signal Input(Bottom)/Loop Output(Top)(Does not support HDCP)
- **DP**: DP signal Input
- VGA: RGB signal Input
- RS-232: RS-232 Control signal Input(Bottom)/Loop Output(Top)
- **USB:** FW Update Input
- Keypad: UTP cable Input for Keypad
- IR IN: IR Signal Input
- Audio: Audio Line Output
- AC Power: AC Power Input

DP: DP signal Output

*Design and specifications are subject to change without notice





